## Model 5400 Series



#### Features:

- 1-7/16" diameter
- Wirewound





### **Models Available**

5401	1/4" Shaft, 1/2" Bushing
5403	1/4" Shaft, Servo

### **Electrical**

Resistance Range, Ohms	25 to 50K
Standard Resistance Tolerance	±5%
Minimum Practical Resistance Tolerance	±1%
Independent Linearity	±1.0%, <100 Ohms
	±0.5%, ≥100 Ohms
Minimum Practical Independent Linearity	±1%, <100 Ohms
	±0.5%, 100-1,999 Ohms
	±0.25%, 2K-9,999 Ohms
	±0.15%, ≥10K Ohms
Power Rating, Watts	2.0 at 80°C derating to 0 at 125°C
Dielectric Strength	1,000V rms
Insulation Resistance, Minimum	1,000 Megohms
Noise, Maximum	100 Ohms
Actual Electrical Travel	354° ± 2°
Tap Tolerance	±1°
End Voltage, Maximum	Within Std. Linearity Tolerance

### **Environmental**

Operating Temperature Range	Static: -65°C to +125°C
	Dynamic: -40°C to +125°C
Temperature Cycling	5 cycles, -65°C to +125°C (5% ΔR)
Shock, 6ms Sawtooth	100G's (0.1%ms discontinuity, max.)
Vibration	15G's, 10 to 2,000 Hz (5% ΔR, 0.1%ms discontinuity, max.)
Humidity	Ten 24 hour cycles (3% ΔR)
High Temperature Exposure	1,000 hours at 125°C (5% ΔR)
Rotational Load Life	At rated wattage at 70°C (5% ΔR)
	5401: 500K shaft rev. plus 900 hrs.
	5403: 1 mil. shaft rev. plus 900 hrs.

## Model 5400



### **Mechanical**

Total Mechanical Travel	3	60° Continuous
Number of Cups, Maximum		4
Weight, Nominal	2.0	0 oz. Single Cup
	0.7 oz. l	Each Added Cup
Backlash, Maximum		Negligible
Shaft End Play, Maximum		.005"
	5401	5403
Shaft Runout, T.I.R., Maximum	.005"	.001"
Pilot Diameter Runout, T.I.R., Maximum	.001"	.0015"
Lateral Runout, T.I.R., Maximum	.0025"	.004"
Shaft Radial Play, Maximum	.0015"	.004"
Starting Torque, Maximum (per gang)	1.6 ozin.	0.6 ozin.
Running Torque, Maximum (per gang)	0.8 ozin.	0.4 ozin.
·	·	

## **Standard Resistance Values, Ohms**

TL		_			ca	
	Ю	п	ге	31	rа	ı

Total	Resolution	Tempco
Resistance	(% Nominal)	of Wire
1K	0.125	±130 ppm/°C
2K	0.106	±130 ppm/°C
5K	0.081	±20 ppm/°C
10K	0.073	±20 ppm/°C
20K	0.059	±20 ppm/°C

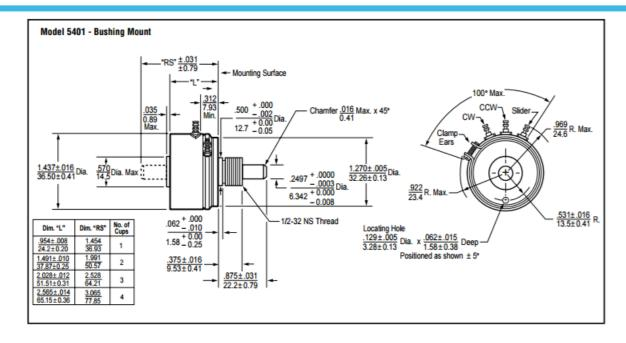
#### METRIC CONVERSIONS

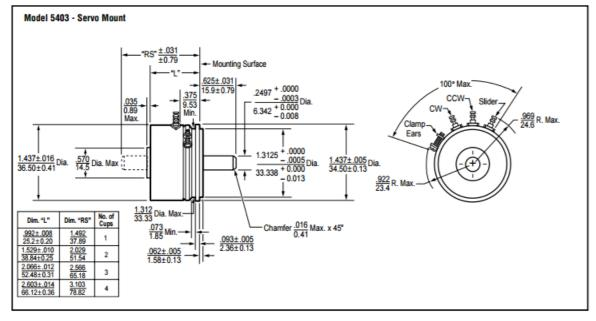
1 in.	25.4mm
1 oz.	28.4 gm

1 ozin.	0,007 N-m
1 lbin.	0,113 N-m

## **Model 5400**







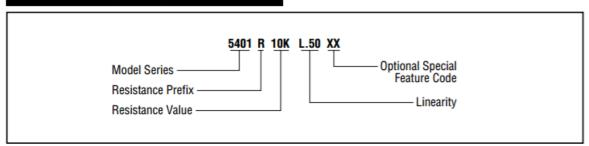
## **Model 5400**



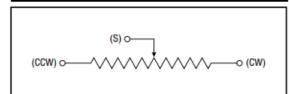
#### SPECIAL FEATURES

Center Tap	CT
Linearity Tape	LT
Rear Shaft Extension	RS
Flatted Shaft	FS
Slotted Shaft	SS

#### ORDERING INFORMATION



#### CIRCUIT DIAGRAM



#### NOTES

Metric equivalents, based on 1 inch = 25.4mm are rounded to the same number of significant figures as in the original English units and are provided for general information only.

olerances unless otherwise specifier Linear = ± .01 inches (.25mm) Angular = ± 2 degrees

