# Low Pass Filter Leadless Surface Mount Chip Inductor/Capacitors




#### LC Series

# **OBSOLETE**

- Integrated ladder filter
- Small outline 0805 and 1206 sizes
- Low profile suitable for PCMCIA cards
- **Nickel barrier terminations**
- **Monolithic construction**
- **Steep insertion loss**
- Eliminates noise over a wide frequency range
- Requires no chip orientation
- Ideal for high frequency, space limited designs

#### **Applications**

- **EMI/RFI** filtering
- **On-board controllers and ethernet**
- Digital communications: facsimile machines, modems and ISDN
- Digital AV equipment: television, video camrecorders and DVD
- LAN, WAN, universal serial bus cards and graphics card
- **Computers and peripherals**



# **Applications**

LC and RC filters are offered by BI to solve issues of unwanted noise. Each has cost/performance trade offs. LC composite construction has superior performance through the entire frequency range and has the sharpest roll off compared with RCs.

Thick film RC is the lowest cost and provides good performance. Thin film RC offers good performance (under 1GHz), moderate cost and very good multi-element density.

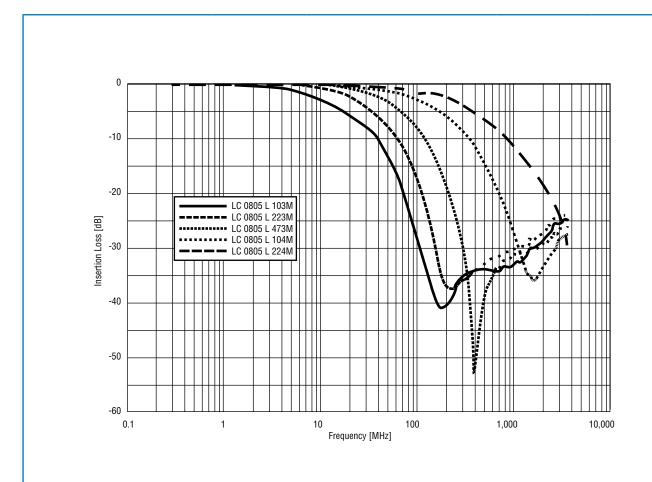






# **OBSOLETE**

# Typical Performance - Model LC 0805



Cutoff Frequency (Code)	103	223	473	104	224	
Temperature Characteristics (Tolerance)	-25°C to +85°C					
	+30%, -20%					
Inductance at 1MHz (Reference)	Meets cutoff frequency					
	200nH	180nH	200nH	110nH	70nH	
Magnetic Loss at 1MHz (Reference)	≤3.0					
	2.5	1.8	1.4	2.2	2.7	
Capacitance at 1MHz (Reference)	Meets cutoff frequency					
	600pF	300pF	100pF	30pF	15pF	
Dissipation Factor at 1MHz (Reference)	≤5.0%					
	2.4%	1.8%	1.9%	1.9%	2.3%	
DC Resistance (Reference)	≤6.0 Ω					
	3.0 Ω	1.8 Ω	1.8 Ω	1.5 Ω	1.2 Ω	

#### General Note

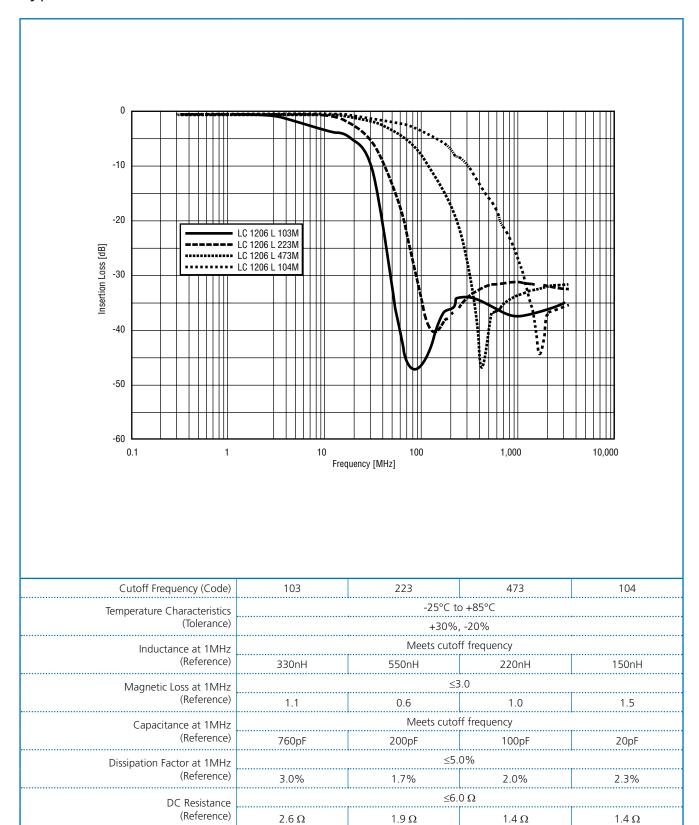
TT electronics reserves the right to make changes in product specification without notice or liability. All information is subject to TT electronics' own data and is considered accurate at time of going to print.





# **OBSOLETE**

## Typical Performance - Model LC 1206



#### **General Note**

TT electronics reserves the right to make changes in product specification without notice or liability. All information is subject to TT electronics' own data and is considered accurate at time of going to print.



### Low Pass Filter Leadless Surface Mount Chip Inductor/Capacitors







### Electrical

Part Number	Cutoff Frequency -3dB (±20%)	Rated Voltage	Rated Current Max	DCR Max
LC 0805 L 103M	10 MHz	25Vdc	100mA dc	6 Ohms
LC 1206 L 103M	10 MHz	25Vdc	100mA dc	6 Ohms
LC 0805 L 223M	22 MHz	25Vdc	100mA dc	6 Ohms
LC 1206 L/H 223M	22 MHz	25Vdc	100mA dc/1A dc	6 Ohms/1 Ohm
LC 0805 L/H 473M	47 MHz	25Vdc	100mA dc/1A dc	6 Ohms/1 Ohm
LC 1206 L/H 473M	47 MHz	25Vdc	100mA dc/1A dc	6 Ohms/1 Ohm
LC 0805 L/H 104M	100 MHz	25Vdc	100mA dc/1A dc	6 Ohms/1 Ohm
LC 1206 L/H 104M	100 MHz	25Vdc	100mA dc/1A dc	6 Ohms/1 Ohm
LC 0805 L/H 224M	220 MHz	25Vdc	100mA dc/1A dc	6 Ohms/1 Ohm

# Filter Design Comparison and Benefits

Low pass filters are most commonly used in high frequency circuits where the probability of noise is significant.

The LC Series, a ladder type low pass filter, is the most suitable for attenuating unwanted noise.

The LC Series is an integrated passive device with the equivalent of four inductors and three capacitors imbedded into a single 0805 or 1206 monolithic chip.

The LC Series integrated passive ladder construction is superior to discrete solutions at high frequencies due to very short internal interconnections.

The LC Series' ladder construction is superior to "T" styles by offering greater attenuation beyond the cutoff frequency.

The LC Series low pass filters offer steeper insertion loss and greater noise attenuation than other filters.

The LC Series provides signal attenuation below -20dB above 1GHz.

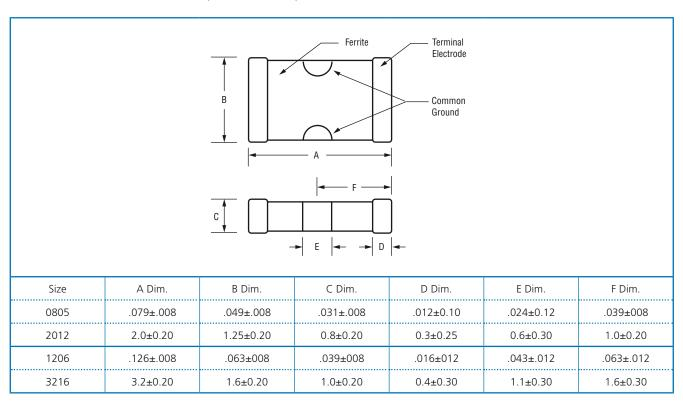
### Environmental

Solderability	JIS C5102 8.4, 230°, 4 seconds, 90% coverage
Life	2 x rated voltage, ΔC, ΔL, ≤30%, 1,000 hours at 85°C
Temperature Cycle	JIS C5102 9.3, -25°C to +85°C, 5 cycles, ΔC, ΔL, ≤20%
Moisture Resistance	+65°C, 90% R.H., 1,000 hours, ΔC, ΔL, ≤30%



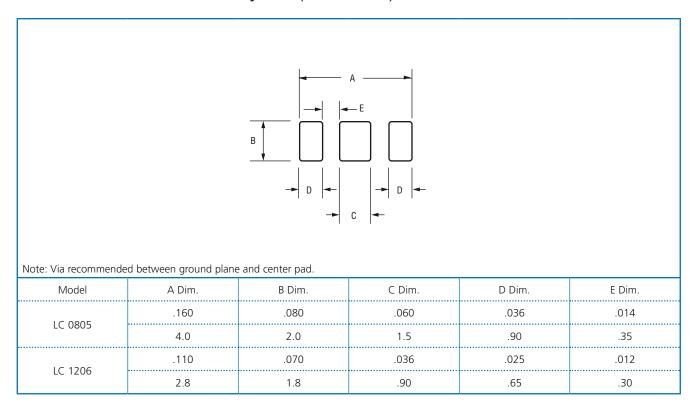


## Outline Dimensions (Inch/mm)



**OBSOLETE** 

# Recommended PCB Layout (Inch/mm)



#### **General Note**

TT electronics reserves the right to make changes in product specification without notice or liability. All information is subject to TT electronics' own data and is considered accurate at time of going to print.

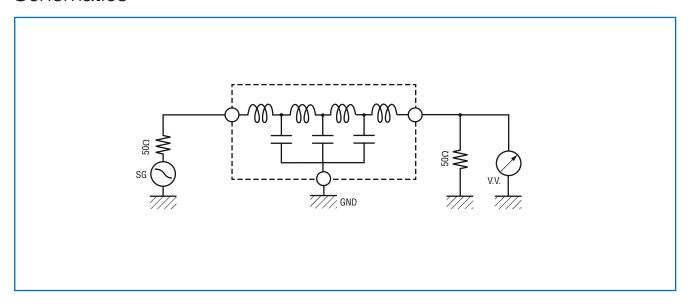


LC Series



## OBSOLETE

## **Schematics**



# Ordering Information

