OP165 Series, OP166A, OP166B Obsolete (OP166W)

Features:

- T-1 (3 mm) package style
- Choice of narrow or wide irradiance pattern
- Choice of dome lens or flat lens
- Mechanically and spectrally matched to other OPTEK devices
- Higher power output than GaAs at equivalent drive currents
- 935 nm diode

Description:

Each device in the **OP165** and **OP166** series is a high intensity gallium arsenide infrared emitting diode (GaAs) that is molded in an IR transmissive clear epoxy package with either a dome or flat lens. Devices feature narrow and wide irradiance patterns and a variety of electrical characteristics. The small T-1 package style makes these devices ideal for space-limited applications.

OP165 and OP166 devices are mechanically and spectrally matched to the OP505 and OP535 series devices.

Please refer to Application Bulletins 208 and 210 for additional design information and reliability (degradation) data.

Applications:

- Space-limited applications
- Applications requiring coupling efficiency
- Battery-operated or voltage-limited applications

Ordering Information									
Part Number	LED Peak Wavelength	Output Power (mW/cm ²) Min / Max	I _F (mA) Typ / Max	Total Beam Angle	Lead Length				
OP165A	935 nm	1.95 / NA	20 / 50	18°	0.50"				
OP165B		1.40 / 2.20							
OP165C		0.85 / 1.60							
OP165D		0.28 / NA							
OP165W		0.50 / NA		90°					
OP166A		1.95 / NA		18°					
OP166B		1.40 / 2.20							
OP166W (Obsolete)		0.50 / NA		90°					



General Note

TT Electronics reserves the right to make changes in product specification without notice or liability. All information is subject to TT Electronics' own data and is considered accurate at time of going to print.

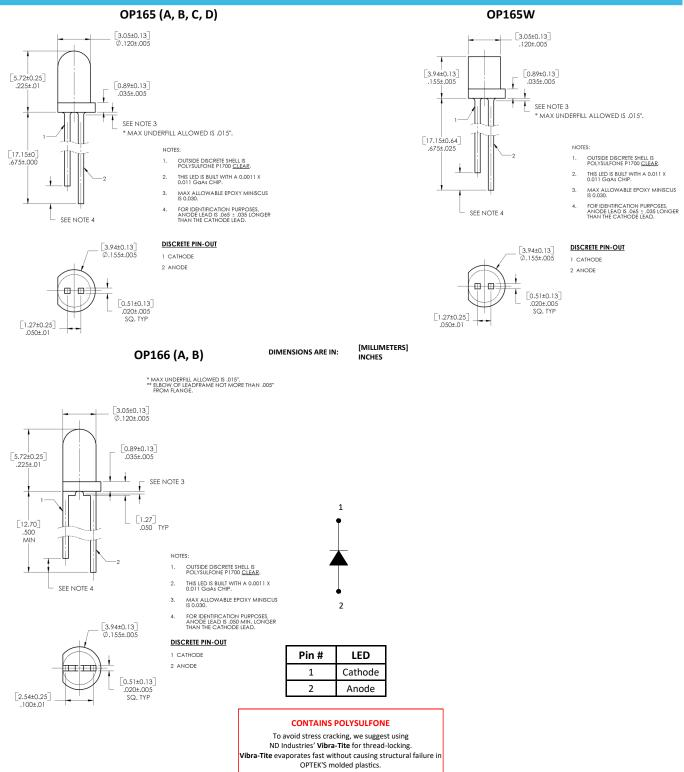




OP165 Series, OP166A, OP166B

Obsolete (OP166W)





General Note

TT Electronics reserves the right to make changes in product specification without notice or liability. All information is subject to TT Electronics' own data and is considered accurate at time of going to print.

OP165 Series, OP166A, OP166B



Obsolete (OP166W)

Electrical Specifications

Absolute Maximum Ratings (T_A = 25° C unless otherwise noted)

Storage and Operating Temperature Range	-40° C to +100° C
Reverse Voltage	2.0 V
Continuous Forward Current	50 mA
Peak Forward Current (1 μs pulse width, 300 pps)	3.0 A
Lead Soldering Temperature [1/16 inch (1.6 mm) from case for 5 seconds with soldering iron]	260° C
Power Dissipation	100 mW ⁽¹⁾

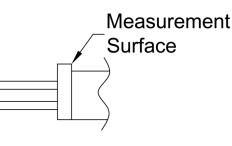
Electrical Characteristics (T_A = 25° C unless otherwise noted)

SYMBOL	PARAMETER	MIN	ТҮР	МАХ	UNITS	TEST CONDITIONS	
Input Diode	2						
E _{e (APT)}	Apertured Radiant Incidence OP165A, OP166A		-	-	mW/cm ²	I _F = 20 mA ⁽²⁾	
Po	Radiant Power Output OP165W	0.50	-	-	mW	I _F = 20 mA	
V _F	Forward Voltage	-	-	1.60	V	I _F = 20 mA	
I _R	Reverse Current	-	-	100	μA	$V_R = 2 V$	
λ_{P}	Wavelength at Peak Emission	-	935	-	nm	I _F = 10 mA	
В	Spectral Bandwidth between Half Power Points	-	50	-	nm	I _F = 10 mA	
Δλ _Ρ /ΔΤ	Spectral Shift with Temperature OP165 (A, B, C, D), OP166 (A, B) OP165W		- ±0.30	- -	nm/° C	I _F = Constant	
θ_{HP}	Emission Angle at Half Power Points OP165 (A, B, C, D), OP166 (A, B) OP165W	-	18 90	-	Degree	I _F = 20 mA	
t _r	Output Rise Time	-	1000	-	ns	- I _{F(PK)} = 100 mA, PW = 10 μs, D.C. = 10.0 %	
t _f	Output Fall Time	-	500	-	ns		

Notes:

1. Derate linearly 1.33 mW/° C above 25° C.

2. $E_{E(APT)}$ is a measurement of the average apertured radiant incidence upon a sensing area 0.081" (2.06 mm) in diameter, perpendicular to and centered on the mechanical axis of the lens, and 0.590" (14.99 mm) from the measurement surface. $E_{E(APT)}$ is not necessarily uniform within the measured areas.



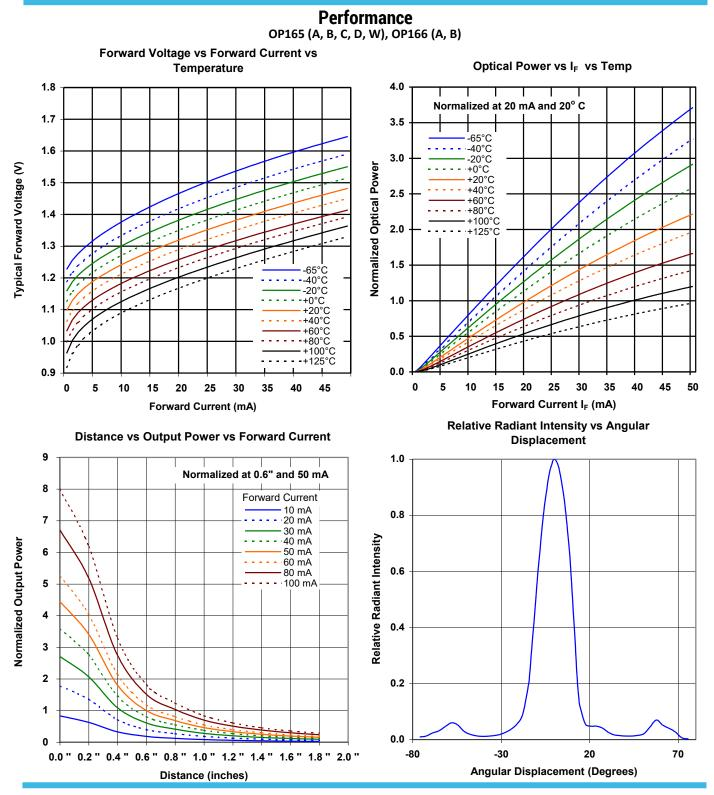
General Note

TT Electronics reserves the right to make changes in product specification without notice or liability. All information is subject to TT Electronics' own data and is considered accurate at time of going to print.

OP165 Series, OP166A, OP166B



Obsolete (OP166W)



General Note

TT Electronics reserves the right to make changes in product specification without notice or liability. All information is subject to TT Electronics' own data and is considered accurate at time of going to print.