OP240A & OP240B OP245A & OP245B Obsolete (OP240C & OP240D)

Features:

- Wide irradiance pattern
- Side-looking package for space-limited applications
- Wavelength matched to silicon's peak response
- Mechanically and spectrally matched to other OPTEK products



Description:

Each device in this series is a high intensity gallium aluminum arsenide infrared emitting diode that is suited for use as a PCBoard mounted slotted switch or an easy mount PCBoard interrupter.

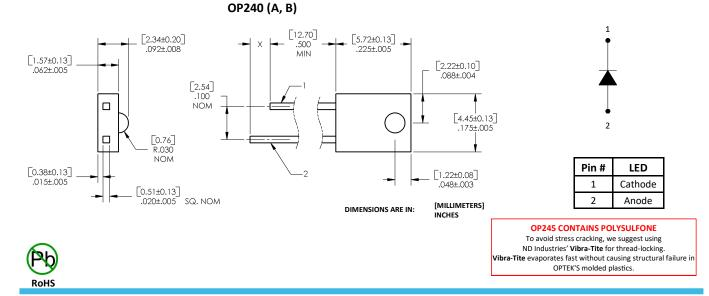
Each dome lens **OP240** and **OP245** device is an 890 nm diode that is molded in an IR-transmissive clear epoxy side-looking package. *OP240 is mechanically and spectrally matched to the OP550 and OP560 series of phototransistors. OP245 is mechanically and spectrally matched to the OP555 and OP565 series devices.*

Please refer to Application Bulletins 208 and 210 for additional design information and reliability (degradation) data.

Applications:

- Space-limited applications
- PCBoard mounted slotted switch
- PCBoard interrupter

Ordering Information									
Part Number	LED Peak Wavelength	Lens Type	Total Beam Angle	Lead Length					
OP240A		Dome	40°	0.50" minimum					
OP240B									
OP240C (Obsolete)	000 and								
OP240D (Obsolete)	890 nm								
OP245A		Desseed							
OP245B		Recessed							



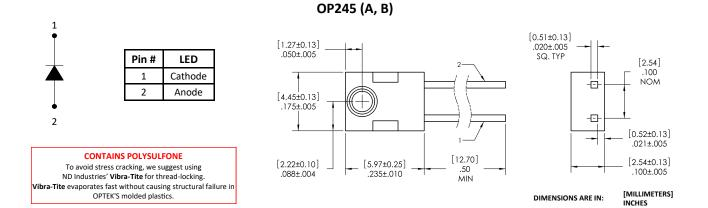
General Note

TT Electronics reserves the right to make changes in product specification without notice or liability. All information is subject to TT Electronics' own data and is considered accurate at time of going to print.

TT Electronics | OPTEK Technology 2900 E. Plano Pkwy, Plano, TX 75074 | Ph: +1 972 323 2200 www.ttelectronics.com | sensors@ttelectronics.com

Electronics

OP240A & OP240B OP245A & OP245B Obsolete (OP240C & OP240D)



General Note TT Electronics reserves the right to make changes in product specification without notice or liability. All information is subject to TT Electronics' own data and is considered accurate at time of going to print.

TT Electronics | OPTEK Technology 2900 E. Plano Pkwy, Plano, TX 75074 | Ph: +1 972 323 2200 www.ttelectronics.com | sensors@ttelectronics.com

© TT electronics plc

Rev C 05/2022 Page 2

Electronics

OP240A & OP240B OP245A & OP245B Obsolete (OP240C & OP240D)

Electrical Specifications

Absolute Maximum Ratings (T_A = 25° C unless otherwise noted)

Storage and Operating Temperature Range	-40° C to +100° C
Reverse Voltage	2.0 V
Continuous Forward Current	50 mA
Peak Forward Current	3.0 A
Lead Soldering Temperature [1/16 inch (1.6 mm) from case for 5 seconds with soldering iron]	260° C ⁽¹⁾
Power Dissipation	100 mW ⁽²⁾

Electrical Characteristics (T_A = 25° C unless otherwise noted)

SYMBOL	PARAMETER	MIN	ТҮР	ΜΑΧ	UNITS	TEST CONDITIONS		
Input Diode								
Е _{Е (АРТ)}	Apertured Radiant Incidence OP240A, OP245A OP240B, OP245B	0.60 0.40	-	- 1.20	mW/ cm ²	I _F = 20 mA ⁽³⁾		
V _F	Forward Voltage	-	-	1.80	V	I _F = 20 mA		
I _R	Reverse Current	-	-	100	μΑ	V _R = 2.0 V		
λ_P	Wavelength at Peak Emission	-	890	-	nm	I _F = 10 mA		
В	Spectral Bandwidth between Half Power Points	-	80	-	nm	I _F = 10 mA		
$\Delta\lambda_{P}/\Delta T$	Spectral Shift with Temperature	-	±0.18	-	nm/° C	I _F = Constant		
θ _{ΗΡ}	Emission Angle at Half Power Points	-	40	-	Degree	I _F = 20 mA		
t _r	Output Rise Time	-	500	-	ns	$I_{F(PK)}$ = 100 mA, PW = 10 μs , and D.C. = 10.0 %		
t _f	Output Fall Time	-	250	-	ns	$I_{\rm F(PK)}$ = 100 mA, PW = 10 μs , and D.C. = 10.0 %		

Notes:

2. Derate linearly 1.33 mW/° C above 25° C.

 E_{E(APT)} is a measurement of the average apertured radiant energy incident upon a sensing area 0.180" (4.57 mm) in diameter perpendicular to and centered on the mechanical axis of the lens and 0.653" (6.60 mm) from the lens tip. E_{E(APT)} is not necessarily uniform within the measured area.

General Note

TT Electronics reserves the right to make changes in product specification without notice or liability. All information is subject to TT Electronics' own data and is considered accurate at time of going to print.

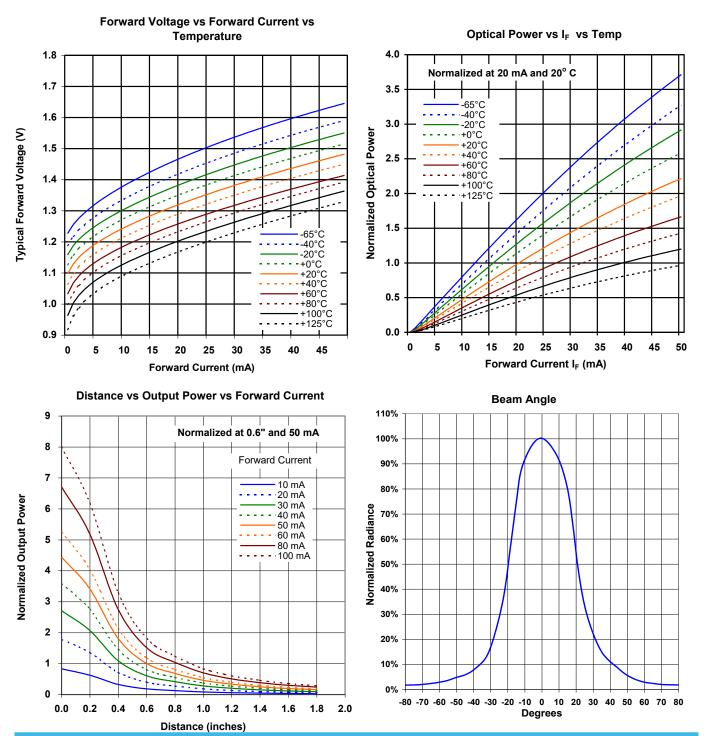
TT Electronics | OPTEK Technology 2900 E. Plano Pkwy, Plano, TX 75074 | Ph: +1 972 323 2200 www.ttelectronics.com | sensors@ttelectronics.com

^{1.} RMA flux is recommended. Duration can be extended to 10 seconds maximum when flow soldering. A maximum of 20 grams force may be applied to the leads when soldering.

OP240A & OP240B OP245A & OP245B Obsolete (OP240C & OP240D)



Performance ор240, ор245 (А, В)



General Note TT Electronics reserves the right to make changes in product specification without notice or liability. All information is subject to TT Electronics' own data and is considered accurate at time of going to print.

TT Electronics | OPTEK Technology 2900 E. Plano Pkwy, Plano, TX 75074 | Ph: +1 972 323 2200 www.ttelectronics.com | sensors@ttelectronics.com