Hi-Reliability GaAIAs Infrared Emitting Diode

OP223, OP224 (TX, TXV), OP224 (S)



Features:

- Processed to OPTEK's military screening program, patterned after MIL-PRF-19500
- Miniature hermetically sealed "pill" package
- Twice the power output of GaAs at same drive current
- "S" level screening available
- Mechanically and spectrally matched to OP600 phototransistors



Description:

Each **OP223** and **OP224 (S, TX, TXV)** device is an 890 nm high reliability gallium aluminum arsenide infrared emitting diode that is mounted in a miniature hermetically sealed "pill" type package which can be directly mounted to PCBoards. The gallium aluminum arsenide feature provides twice the radiated output of gallium arsenide at the same forward current.

After electrical testing by manufacturing, devices are processed to OPTEK's 100 percent screening program, which is patterned after MIL-PRF-19500. With a wavelength centered at 890 nm, the *OP223 and OP224 (S, TX, TXV)*.

TX and TXV devices are processed to OPTEK's military screening program patterned after MIL-PRF-19500. S devices are processed to OPTEK's military screening program patterned after MIL-STD-883.

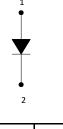
Please refer to Application Bulletins 208 and 210 for additional design information and reliability (degradation) data.

Contact your local representative or OPTEK for more information.

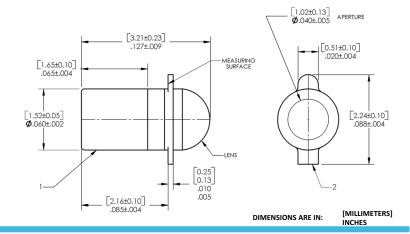
Applications:

- Non-contact reflective object sensor
- Assembly line automation
- Machine automation
- Machine safety
- End of travel sensor
- Door sensor

Part Number	LED Peak Wavelength	Output Power Minimum	Total Beam Angle	Lead Length
OP223		1.00 mW/cm ²		N/A
OP224S	000		24°	
OP224TX	890 nm	1.50 mW/cm ²		
OP224TXV				



Pin#	LED	Sensor	
1	Anode	Collector	
2	Cathode	Emitter	



Hi-Reliability GaAIAs Infrared Emitting Diode

OP223, OP224 (TX, TXV), OP224 (S)



Electrical Specifications

Absolute Maximum Ratings (T_A = 25° C unless otherwise noted)

Storage Temperature Range	-65° C to +150° C
Operating Temperature Range	-55° C to +125° C
Lead Soldering Temperature [1/16 inch (1.6 mm) from case for 5 seconds with soldering iron] ⁽¹⁾	260° C
Reverse Voltage	2.0 V
Continuous Forward Current	100 mA
Power Dissipation ⁽²⁾	100 mW

Notes

- 1. No clean or low solids. RMA flux is recommended. Duration can be extended to 10 seconds maximum when flow soldering.
- 2. Derate linearly 1.00 mW/° C above 25° C.

Electrical Characteristics (T_A = 25° C unless otherwise noted)

SYMBOL	PARAMETER	MIN	TYP	MAX	UNITS	TEST CONDITIONS		
Input Diode								
E _{E (APT)}	Radiant Power Output OP223 OP224 (S, TX, TXV)	1.00 1.50			mW	I _F = 50 mA I _F = 50 mA		
V _F	Forward Voltage	0.80	-	1.80	V	I _F = 50 mA		
I _R	Reverse Current	-	-	100	μΑ	V _R = 2.0 V		
λ_{P}	Wavelength at Peak Emission	-	890	-	nm	I _F = 50 mA		
В	Spectral Bandwidth between Half Power Points	-	80	-	nm	I _F = 50 mA		
$\Delta \lambda_P / \Delta T$	Spectral Shift with Temperature	-	0.18	-	nm/°C	I _F = Constant		
θ_{HP}	Emission Angle at Half Power Points	-	24	-	Degree	I _F = 50 mA		

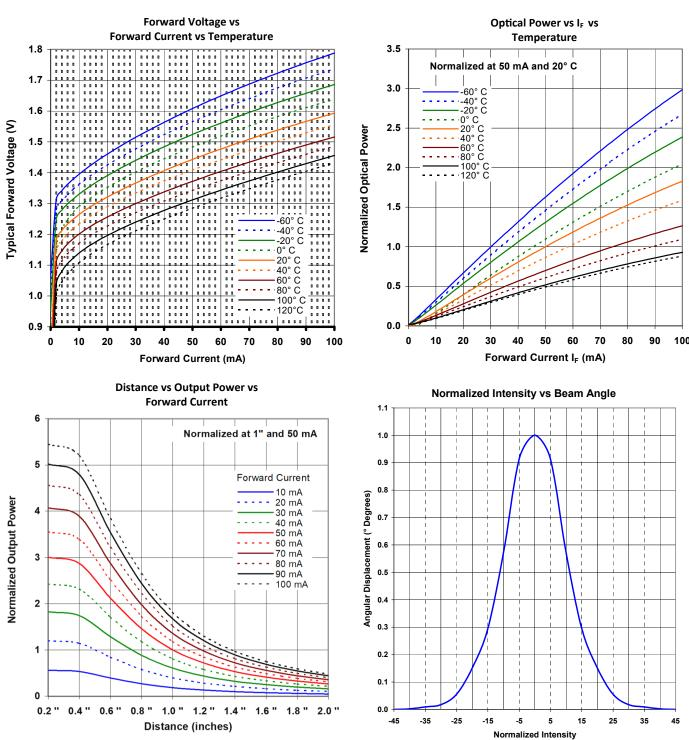
Rev D 10/2021 Page 2

Hi-Reliability GaAIAs Infrared Emitting Diode

OP223, OP224 (TX, TXV), OP224 (S)



Performance OP223, OP224 (S, TX, TXV)



TT Electronics reserves the right to make changes in product specification without notice or liability. All information is subject to TT Electronics' own data and is considered accurate at time of going to print.