
Precision Thin Film Chip Resistors



PFC Commercial Series

Features

- · High stability tantalum nitride film
- Available in 0402, 0603, 0805 and 1206
- Absolute TCR to ±10ppm/°C
- Sulfur resistant to ASTM B809-95
- Both Pb-free and SnPb finish available



All Pb-free parts comply with EU Directive 2011/65/EU amended by (EU) 2015/863 (RoHS3)

PFC chip resistor series provides the high precision and ultra stable performance of tantalum nitride resistive film system in 0402, 0603, 0805 and 1206 sizes. The unique characteristics of the passivated tantalum nitride film ensure long term life stability and reliability in most environments.

Qualified for resistance to sulfur bearing gases, the PFC series is an excellent solution for automotive and heavy equipment applications where precision, exceptional reliability with anti-sulfuration characteristics is imperative.

Electrical Data

Model	Power Rating (70°C)	Max Voltage Rating (≤ √P x R)	Temperature Range	ESD Sensitivity	Noise	Termination	Substrate
W0402	50mW	75V				100% matte	
W0603	100mW	75V	-65°C to +150°C			tin or 60/40 SnPb plated <-25dB over nickel barrier	96.5% Alumina
W0805	250mW	100V		2KV to 4KV (HBM)	<-25dB		
W1206	333mW	200V					

Environmental Data

Environmental Test	Test Method	Performance		
Environmentariest	rest method	Typical	Maximum	
Sulfuration Test	ASTM B809 (Modified) 105°C Dry, 1000 Hours	±0.02%	±0.05%	
Thermal Shock	MIL-PRF-55342	±0.02%	±0.10%	
Low Temperature Operation	MIL-PRF-55342	±0.01%	±0.05%	
Short Time Overload	MIL-PRF-55342	±0.01%	±0.05%	
High Temperature Exposure	MIL-PRF-55342	±0.03%	±0.10%	
Effects of Solder	MIL-PRF-55342	±0.01%	±0.10%	
Moisture Resistance	MIL-PRF-55342	±0.03%	±0.10%	
Life	MIL-PRF-55342	±0.03%	±0.10%	

Precision Thin Film Chip Resistors

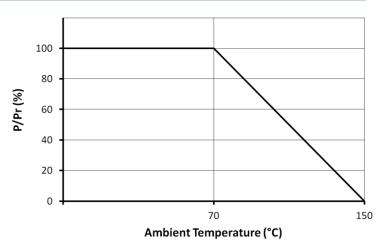


PFC Commercial Series

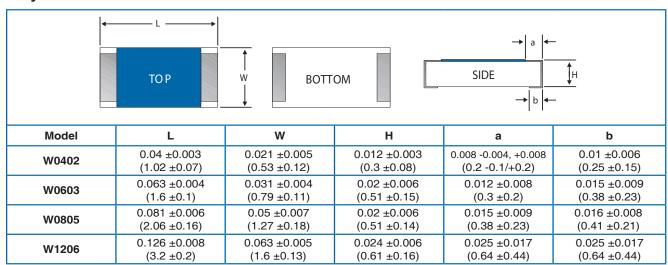
Manufacturing Capabilities Data

TCR	Tolerance 0.1% to 5%					
ppm/°C	W0402	W0603	W0805	W1206		
10	100 Ω -16k Ω	100 Ω -50k Ω	100 Ω -100k Ω	100 Ω -400k Ω		
15	50 Ω -16k Ω	50 Ω -50k Ω	50 Ω -100k Ω	50 Ω -400k Ω		
25	15 Ω -30k Ω	10 Ω -100k Ω	10 Ω -267k Ω	10 Ω -1M Ω		
50, 100	15 Ω -30k Ω	5 Ω -100k Ω	5 Ω -267k Ω	5Ω-1MΩ		

Power Derating Curve



Physical Data



For PCB mounting pad recommendations see

http://www.ttelectronics.com/TTElectronics/media/ProductFiles/Resistors/ApplicationNotes/TN006-Recommended-Layouts-for-SMD-Resistors.pdf

Construction

Conductors and tantalum nitride resistive element are applied to an alumina substrate. The product is laser trimmed to value, and a protective epoxy coat is applied. The product is then metallized and plated to provide a wrap-around solderable termination with a 100% matte tin or a 60/40 SnPb finish on a nickel barrier layer. It is 100% tested then packed in carrier tape. Pb-free parts use paper carrier tape, whilst SnPb parts use plastic carrier tape.

Special Variants

For PFC resistors with tighter tolerances or MIL screening, refer to the separate PFC Special Series datasheet.

General Note

BI Technologies IRC Welwyn

Precision Thin Film Chip Resistors

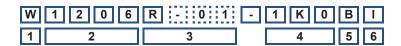


PFC Commercial Series

Ordering Procedure

This product has two valid part numbers:

European (Welwyn) Part Number: W1206R-01-1K0BI (1206, 100ppm/°C, 1 kilohm ±0.1%, Pb-free)



1	2	3	4	5	6	
Type	Size	TCR	Value	Tolerance	Termination & Packing	
W=PFC	0402	R-12 = ±10ppm/°C	E24 = 3/4 characters	B = ±0.1%	I = Pb-free, Standard pack	
	0603	R-11 = ±15ppm/°C	E96 = 3/4 characters	$D = \pm 0.5\%$	PB = SnPb finish, Standard Pack	
	0805	$R = \pm 25 ppm/^{\circ}C$	R = ohms	F = ±1%	All sizes Up to 5000/reel	
	1206	$R-02 = \pm 50 \text{ppm/}^{\circ}\text{C}$	K = kilohms	G = ±2%		
		R-01 = ±100ppm/°C	M = megohms	J = ±5%		

USA (IRC) Commercial Part Number: PFC-W1206LF-01-1001-B (1206, 100ppm/°C, 1 kilohm ±0.1%, Pb-free)



1	2	3	4	5	6	
Family	Model	Termination	TCR	Value	Tolerance	Packing
PFC	W0402	R = SnPb (60/40)	12 = ±10ppm/°C	3 digits + multiplier	B = ±0.1%	All sizes Up to 5000/reel
	W0603	LF = Pb-free (100%Sn)	11 = ±15ppm/°C	R = ohms for	$D = \pm 0.5\%$	
	W0805		03 = ±25ppm/°C	values <100 ohms	F = ±1%	
	W1206		02 = ±50ppm/°C		G = ±2%	
		•	01 = ±100ppm/°C		J = ±5%	

^{*} Non-standard pack quantity 1000/reel may be available by special request - contact factory.